## International Journal of Research and Reviews in Pharmacy and Applied science

www.ijrrpas.com



Baba Shaik\*, S.Ushasri, Srinadth Nissankarao, J. Ranjith Kumar, M. Kiran

Sri Siddahartha Pharmacy College, Nuzvid, Krishna (Dist)-A.P., India.

# A NEW RP-HPLC METHOD DEVELOPMENT AND VALIDATION FOR SIMULTANEOUS ESTIMATION OF METOPROLOL TARTRATE AND TELMISARTAN IN PHARMACEUTICAL TABLET DOSAGE FORM

#### **ABSTRACT**

The Present work was to develop a simple, fast, accurate, precise, reproducible, Reverse phase high performance liquid chromatographic method for simultaneous estimation of metoprolol tartrate and telmisartan in pharmaceutical tablet dosage form marketed as telsar beta. Chromatographic separation was done using Agilent – Zorbax SB-CN RP C18 column having dimension of  $4.6\times150$ mm having particle size of  $3.5\mu$ m, with mobile phase consisting of phosphate buffer pH 3  $\pm0.02$  pH adjusted with ortho phosphoric acid and methanol (30:70~We/v), flow rate was adjusted to 0.8~ml/min and detection wavelength at 226nm. The retention times of metoprolol tartrate and telmisartan was found to be 2.3~ml and 4.2min. The Proposed method has been validated for accuracy, precision, linearity, range and robustness were within the acceptance limit according to ICH guidelines. Linearity for metoprolol tartrate and telmisartan was found in range of  $25\mu\text{g}-125\mu\text{g} \& 20\mu\text{g}-100\mu\text{g}$  and correlation coefficient was found to be 0.999 and 0.999, %RSD for intermediate precision was found to be 99.8% to 100.5%. The method was found to be robust even by change in the mobile phase  $\pm5\%$  and in less flow condition. The developed method can be successfully employed for the routine analysis of metoprolol tartrate and telmisartan in API and Pharmaceutical dosage forms.

Key Words: Metoprolol tartrate and Telmisartan, RP-HPLC, Method development, Method validation.

## **INTRODUCTION**

Metaprolol tartrate and Telmisartan in pharmaceutical tablet dosage form marketed as telsar beta inthe ratio of 5:4. Chemically 1-(Isopropylamino)-3-(p-(2-methoxyethyl)phenoxy)- 2-propanol (2:1) Dextro-tartrate salt has activity of anti hypertensive as  $\beta$  –blocking agent. Telmisartan is 4'-[(1, 4'-dimethyl-2'-propyl-[2,6'-Bi-1H-benzimidazol]-1'- yl) methyl]-[1,1'- biphenyl] -2- carboxylic acid, has antihypertensive activity as angiotensin II antagonist acting on the AT<sub>1</sub> receptor sub type. It is official in B.P and Merck index. Literature survey 3-7 reveals, UV, HPLC, MS/MS methos for analysis Metaprolol tartrate of single and combined dosage forms with other drugs.

Fig. No.1: Chemical structure of Metaprolol tartrate

Fig. No.2: Chemical structure of Telmisartan

#### **MATERIAL AND METHODS**

#### Instrument

The HPLC system used was Shimadzu with model no SPD-20A equipped with UV detector source of deuterium lamp. The chromatogram was recorded at and peaks quantified by means of PC based Spinchrome software.

#### Solvents used

Methanol and water for HPLC grade in the study and obtained from MERCK Company.

#### **Preparation of solutions**

## Preparation of phosphate buffer

7.0 grams of  $KH_2PO_4$  was weighed and was taken into a 1000ml beaker, dissolved and diluted to 1000ml with HPLC water and pH was adjusted to 3 with ortho phosphoric acid. The resulting solution was sonicate and filtered.

## Preparation of mobile phase

Mix a mixture of above buffer 300 ml (30%) and 700 ml of methanol (HPLC grade-70%) and degas in ultrasonic water bath for 5 minutes. Filter through 0.22  $\mu$  filter under vacuum filtration.

**Diluent preparation** Mobile phase was used as the diluent.

## Preparation of the individual metoprolol tartrate standard preparation

10mg of metoprolol tartrate working standard was accurately weighed and transferred into a 10ml clean dry volumetric flask and add about 7ml of diluent and sonicate to dissolve it completely and make volume up to the mark with the same solvent (Stock solution). Further pipette out 0.75ml of metoprolol tartrate from the above stock solution into a 10ml volumetric flask and was diluted up to the mark with diluent. The chromatogram was shown in Fig. No.24.

## Preparation of the individual telmisartan standard preparation

8mg of telmisartan working standard was accurately weighed and transferred into a 10ml clean dry volumetric flask and add about 7ml of diluent and sonicate to dissolve it completely and make volume up to the mark with the same solvent (Stock solution). Further pipette out 0.75ml of telmisartan from the above stock solution into a 10ml volumetric flask and was diluted up to the mark with diluent. The chromatograms are shown in Fig.No.25.

## Preparation of the metoprolol tartrate & telmisartan standard & sample solution

## Sample solution preparation

441.3mg of metoprolol tartrate and telmisartan tablet powder was accurately weighed and transferred into a 100ml clean dry volumetric flask add about 70ml of diluent and sonic ate to dissolve it completely and making volume up to the mark with the same solvent(Stock solution). Further pipette 1.5ml of metoprolol tartrate & telmisartan the above stock solution into a 10ml volumetric flask and was diluted up to the mark with diluent. The chromatograms are shown in Fig. No.26-28 and results are tabulated in Table.No.18.

#### Standard solution preparation

10mg of metoprolol tartrate and 8mg of telmisartan working standard was accurately weighed and transferred into a 10ml clean dry volumetric flask and add about 7ml of diluent and sonicate to dissolve it completely and make volume up to the mark with the same solvent (Stock solution). Further pipette out 0.75ml of metoprolol tartrate & telmisartan from the above stock solution into a 10ml volumetric flask and was diluted up to the mark with diluent. The chromatograms are shown in Fig. No. 29-31 and results are tabulated in Table. No. 18.

#### **Procedure**

 $20\mu L$  of the blank, standard and sample was injected into the chromatographic system and areas for the metoprolol tartrate and telmisartan from the peaks were used for calculating the % assay by using the formulae.

#### RESULTS AND DISCUSSION

## **Method Development**

After the number of trials of we arrived at the optimized parameter for the simultaneous estimation for chosen drugs as shown table no 1

## Specificity

The system suitability for specificity was carried out to determine whether there is any interference of any impurities in retention time of analytical peak. The specificity was performed by injecting blank. The chromatograms are shown in Fig. No.3

## Linearity

Each level was injected into the chromatographic system and peak area was measured. Plot a graph of peak area versus concentration (on X-axis concentration and on Y-axis Peak area) and the correlation coefficient was calculated. The results are tabulated in Table.No.2-3. Calibration graph for MET and TEL are shown in Fig.No.4-5. Acceptance criteria correlation coefficient should be not less than 0.999.

#### Accuracy

The standard solutions of accuracy-80%, 100% and 120% was injected into chromatographic system. Calculate the amount found and amount added for metoprolol tartrate & telmisartan and calculate the individual % recovery and mean % recovery values. The results are tabulated in Table. No. 4-5. Acceptance criteria is % recovery for each level should be between 98.0 to 102.0%.

#### **Precision**

The standard solution was injected for five times and measured the area for all five injections in HPLC. The %RSD for the area of five replicate injections was found to be within the specified limits. The results are tabulated in Table.No.6-7. Acceptance criteria % RSD for the area of five standard injections results should not be more than 2.

#### Robustness

The flow rate was varied at 0.6ml/min to 1.0 ml/min. Standard solution 75ppm of metoprolol tartrate & 60ppm of telmisartan was prepared and analysed using the varied flow rates along with method flow rate.

#### **Detection limit**

The LOD was performed for the concentration level of  $0.03\mu g/ml$  and  $0.016\mu g/ml$  for metoprolol tartrate and telmisartan. The S/N ratio was used for the calculation of LOD. The results are tabulated in Table. No.8.

## **Quantitation limit**

The LOQ was performed for the concentration level of  $0.12\mu g/ml$  and  $0.05 \mu g/ml$  for metoprolol tartrate and telmisartan. The S/N ratio was used for the calculation of LOD. The results are tabulated in Table. No.9.

## System suitability

10mg of metoprolol tartrate and 8mg of telmisartan working standard was accurately weighed and transferred into a 10ml clean dry volumetric flask and add about 7ml of diluent and sonicate to dissolve it completely and make volume up to the mark with the same solvent (Stock solution). Further pipette out 0.75ml of metoprolol tartrate & telmisartan from the above stock solution into a 10ml volumetric flask and was diluted up to the mark with diluent. The results are tabulated in Table. No. 10-11.

S.No	Parameter	Condition
1	Column	Agilent-Zorbax SB-CN RP C18 4.5×150 mm 3.5μm
2	Column temperature	Ambient
3	Wavelength	226nm
4	Mobile phase ratios	70:30 % v/v methanol : phosphate buffer pH was adjusted to 3 with ortho phosphoric acid
5	Flow rate	0.8 ml/min
6	Auto sampler temperature	Ambient
7	Injection volume	20μL
8	Run time	7 minutes

Table No. 1: Showing optimised chromatographic condition

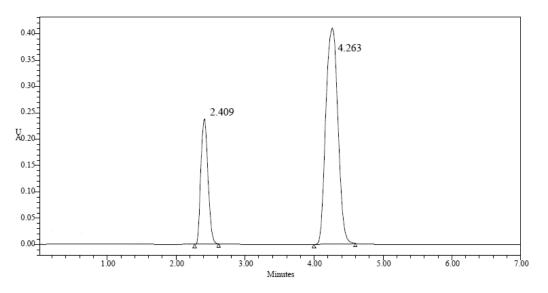


Fig.No.3: Chromatogram showing standard

S.No	Linearity Level	Concentration	Peak Name	R <sub>t</sub>	Area	Height
1	I	25ppm	Metoprolol tartrate	2.384	1660868	247080
2	II	50ppm	Metoprolol tartrate	2.396	2256788	330465
3	III	75ppm	Metoprolol tartrate	2.403	2806434	407746
4	IV	100ppm	Metoprolol tartrate	2.404	580920	83708
5	V	125ppm	Metoprolol tartrate	2.408	1069774	156758
Correla	Correlation Coefficient					

Table .No. 2. Showing linearity results for metoprolol tartrate level -1to level-5

S.No	Linearity Level	Concentration	Peak Name	R <sub>t</sub>	Area	Height
1	I	20ppm	Telmisartan	4.181	5020392	436746
2	II	40ppm	Telmisartan	4.211	6734083	568847
3	III	60ppm	Telmisartan	4.241	1672987	144097
4	IV	80ppm	Telmisartan	4.246	8405968	711441
5	V	100ppm	Telmisartan	4.248	3180475	272612
Correla	Correlation Coefficient				0.999	1

Table .No.3: Showing linearity results for telmisartan level -1to level-5

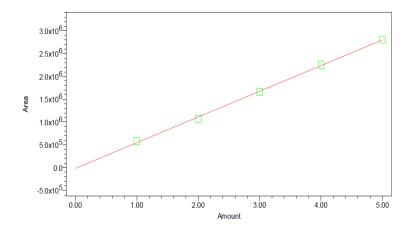
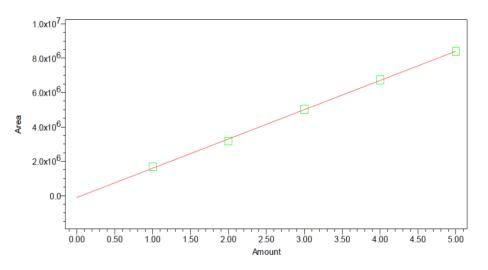


Fig. No.4: Showing calibration graph for metoprolol tartrate

Metoprolol tartrate  $r^2 = 0.999$ 



Telmisartan  $r^2 = 0.999$ 

Fig. No.5: Showing calibration graph for telmisartan

%Concentration (at specification level)	Average Area	Amount added (mg)	Amount found (mg)	% Recovery	Mean recovery
80%	1355837	8.0	8.0	100.5%	100.3%
100%	1690347	10.0	10	100.2%	


120%	2025922	12.0	12.0	100.1%	

Table .No.4: Showing accuracy results for metoprolol tartrate

%Concentration (at specification level)	Average Area	Amount added (mg)	Amount found (mg)	% Recovery	Mean recovery
80%	4044874	6.4	6.4	100.2%	
100%	5041056	8.0	8.0	100.0%	100.0%
120%	6040236	9.60	9.58	99.8%	

Table .No.5: Showing accuracy results for telmisartan

S.No	Injection	Peak Name	R <sub>t</sub>	Area	Height
1	Injection-1	Metoprolol tartrate	2.405	1688138	236651
2	Injection-2	Metoprolol tartrate	2.406	1692826	236460
3	Injection-3	Metoprolol tartrate	2.409	1688757	236063
4	Injection-4	Metoprolol tartrate	2.410	1689699	237099
5	Injection-5	Metoprolol tartrate	2.415	1691189	237641
Averag	ge	1690122	•		
Standa	ard Deviation	1899.244			



**Table No.6: Showing results for precision of metoprolol tartrate** 

S.No	Injection	Peak Name	R <sub>t</sub>	Area	Height
1	Injection-1	Telmisartan	4.260	5041710	405414
2	Injection-2	Telmisartan	4.266	5032589	402727
3	Injection-3	Telmisartan	4.270	5047130	404890
4	Injection-4	Telmisartan	4.270	5044410	404494
5	Injection-5	Telmisartan	4.273	5037372	404188
Avera	ge			5040642	
Standard Deviation				5765.7	
% RSD				0.11	

Table No. 7: Showing results for precision of telmisartan

Drug name	Baseline noise(μV)	Signal obtained (μV)	S/N ratio
Metoprolol tartrate	41	121	2.95
Telmisartan	41	122	2.97

Table .No.8: Showing results for Limit of Detection

Drug name	Baseline noise(μV)	Signal obtained (μV)	S/N ratio
Metoprolol tartrate	41	409	9.7
Telmisartan	41	412	10

Table No.9: Showing results for Limit of Quantification

No	Flow rate (ml/min)	USP Plate Count	SP Tailing
	0.6	2562.4	1.1
	.8	2526.0	1.1
3	1.0	2442.3	1.2

Table .No.10: Showing system suitability results for metoprolol tartrate

		stem suitability results		
No	Flow rate (ml/min)	USP Plate Count	SP Tailing	
	0.6	3054.9	1.0	
	0.8	2933.6	1.1	
	1.0	2664.7	1.1	

Table .No.11: Showing system suitability results for telmisartan

#### **CONCLUSION**

A new method was established for simultaneous estimation of metoprolol tartrate and telmisartan by RP-HPLC method. The chromatographic conditions were successfully developed for the separation of metoprolol tartrate and telmisartan by using AGILENT –ZORBAX SB-CN RP C18 column  $4.5 \times 150$  mm  $3.5 \mu m$ , flow rate was 0.8 m l/m in, mobile phase ratio was  $(70:30 \ v/v)$  methanol: buffer pH 3 (pH was adjusted with ortho phosphoric acid), detection wave length was 226 n m. The instrument used was WATER HPLC auto Sampler, Separation module 2695, UV. detector 2487, Empower-software version-2. The retention times were found to be 2.3 m ins and 4.2 m ins. The % purity was found to be 101% respectively. The system suitability parameters for metoprolol tartrate and telmisartan such as theortical plates and tailing factor were found to be 2528, 1.1 and 2924.8 & 1.2, the resolution was found to be 7. The analytical method was validated according to ICH guidelines (ICH, Q2 (R1)). The linearity study for metoprolol tartrate and telmisartan was found in concentration range of  $25 \mu g$ - $125 \mu g$  &  $20 \mu g$ - $100 \mu g$  and correlation coefficient ( $r^2$ ) was found to be 0.999 and 0.999, % recovery was found to be 99.8% to 100.5%, %RSD for precision was 0.40, 0.23, % RSD for intermediate precision was 0.11 respectively. The precision study was precise, robust, repeatable.LOD value was 2.95 and 2.97, and LOQ value was 9.7 and 10. Hence the suggested RP-HPLC method can be used for routine analysis of metoprolol tartrate and telmisartan in API and Pharmaceutical dosage form.

#### **ACKNOWLEDGEMENT**

Authors greatfully acknowledge the founder Chairman Mr. M. Mohan Rao and Principal Dr. N. Srinath Nissakara Rao of Sri Siddhartha Pharmacy College, Nuzvid for their kind help and providing all necessary facilities and also thank Richer Laboratories, Hyderabad for providing the gift sample of Metaprolo tartrate and Telmisartan.

#### **REFERNCES**

- 1. Drug profile of metoprolol tartrate (online), URL: http://pubchem.ncbi.nlm.nih.gov/summary/summary.cgi?cid=65999
- $2. \quad Drug\ profile\ of\ Telmisartan (online), URL: http://www.drugbank.ca/drugs/DB00966$
- 3. Singh Alok, Pandey Arun, Chandra Amrish, Joshi Priyank, Singh Anjani, Method Development & Validation of RP-HPLC Method for Simultaneous Estimation of Metoprolol & Telmisartan in Tablet Dosage Form, International Journal Of Research Article Pharmaceutical Innovations, (2011), 1(3).
- 4. Prajakta S. Nawale, Atul A, Shirkhedkar, Sanjay J,Surana, and Amod S. Patil, Normal and Reversed-Phase HPTLC Methods for Simultaneous Estimation of Telmisartan and Metoprolol Succinate in Pharmaceutical Formulation, International Scholarly Research Network, (2012), PP 1-6.
- 5. Sujana K, Gowri Sankar, Bala Souri, Swathi Rani G, Stability indicating RP-HPLC method for the determination of telmisartan in pure and pharmaceutical formulation, International Journal of Pharmacy and Pharmaceutical Sciences, (2011), Vol -3, PP 164-167.
- 6. Mitesh D Phale., and Purnima D Hamrapurkar, A Validated and Simplified RP-HPLC of Metoprolol Succinate from Bulk Drugs, Asian Journal of Research Chemistry, (2009), vol-2(2), PP 119-122.
- 7. Ch. Phani Kishore,V. Bhanuprakash Reddy, Dhanashri M Kale, Development and validation of stability indicating HPLC method for the estimation of Telmisartan related substances in tablets formulation, International Journal of Research and Pharmaceutical Sciences, (2010), Vol-1(4), PP 493-501.